

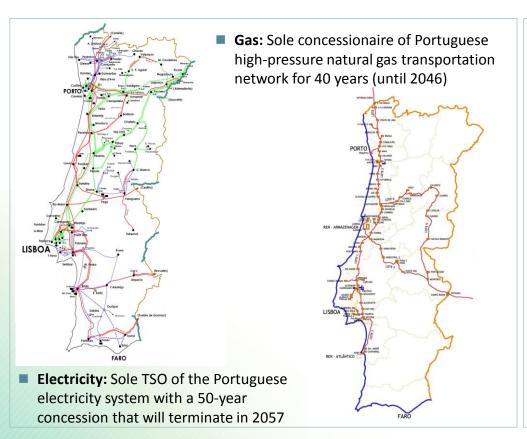
ROADSHOW PRESENTATION

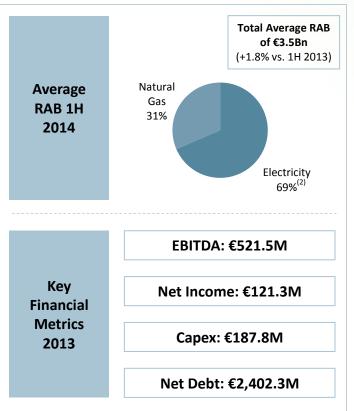
October 2014



Brief Overview of REN

- REN, headquartered in Lisbon, is an integrated TSO focused in the operation of two major business areas:
 - Transmission in high voltage electricity⁽¹⁾ and Overall Technical Management of the Portuguese National Electricity System
 - Transportation of high-pressure natural gas and Overall Technical Management of the Portuguese National Natural Gas System, Reception, Storage and Regasification of LNG and Underground Storage of natural gas







Business Areas Overview

CORE BUSINESS AREAS

Electricity (50-year Concession until 2057)



Regulated Asset Base ("RAB") Remuneration

Regulated Assets under the concession:

REN Eléctrica

[Line length: 8,474 km]

National electricity transmission network

Gas (40-year Concession until 2046)



Regulated Asset Base ("RAB") Remuneration

Regulated Assets under the concession:

REN Gasodutos

[Extension of RNTGN: 1,375 km]

National natural gas transportation network

REN Atlântico

[Terminal Storage Capacity: **0.24 bcm**]

LNG Terminal. Reception, storage and regasification of LNG

REN Armazenagem

[GN Underground Storage Capacity: **0.22 bcm**]

Natural gas underground storage facilities

REN is present in several international organizations in the electricity and gas sector, namely ENTSO-E, ENTSO-G, MED-TSO, MEDGRID, FOSG, CCE, GIE and FSR, having an active presence in various committees of this institutions

COMPLEMENTARY BUSINESS AREAS

REN TELECOM

Marketing of the surplus telecom capacity of REN's networks

REN TRADING

Management of the two remaining PPAs on behalf of two power generators

ENONDAS (Concession until 2055)

Operation of a pilot zone for generation of electric energy from ocean waves

Strategic Stakes

- REE (1.0%)
- Enagás (1.0%)
- Cahora Bassa (7.5%)
- OMIP (40%)
- OMEL (10%)



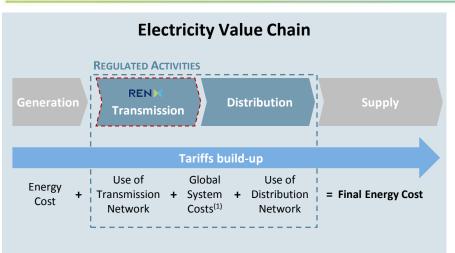
REN Highlights

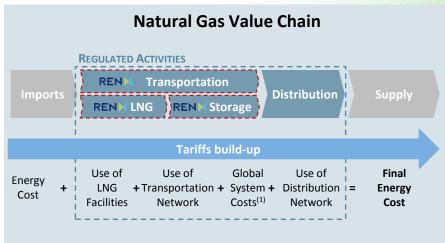
REN's business and financial profile continues to be very stable and conservative:

- stable and transparent regulation
- strong shareholder structure
- conservative business plan
- solid and strengthened financial profile



Stable and Supportive Regulation in Portugal





Tariffs Rationale

- Remuneration of the regulated activities is based on the definition of the allowed revenues, which assure the principle of recovering operating costs (with efficiency targets) as well as the cost of capital. The model is defined for 3-year regulatory periods, during which the relevant parameters remain stable
- Allowed revenues are earned through the tariffs charged to final consumers through distribution companies
- ERSE sets the regulated tariffs ex-ante every year based on estimated consumption
- One of the regulatory guiding principles for the definition of energy tariffs is stability

The sector companies' regulated revenues are not dependent from State payments

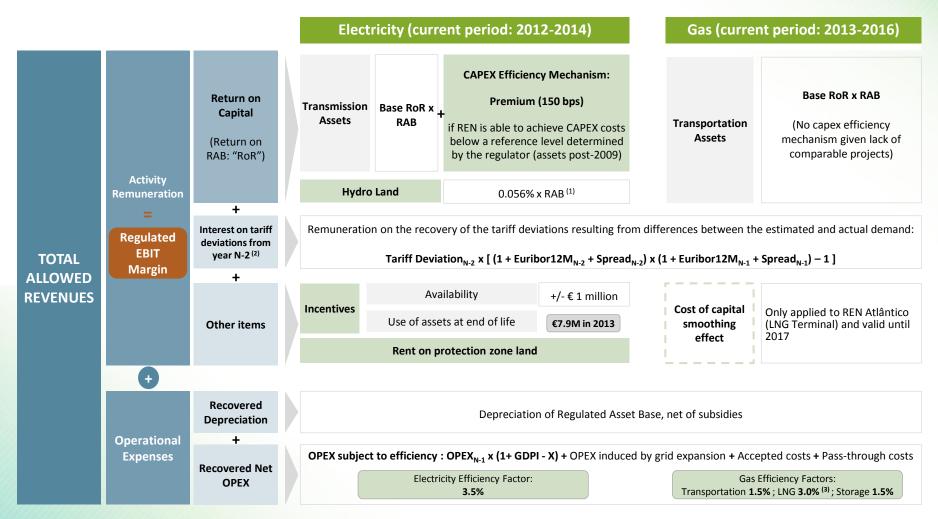
Transmission/ transportation operators do not have consumer credit risk

> Stable regulatory framework



Remuneration in detail

Remuneration regime based on allowed revenues, set by the regulator ERSE for 3-year regulatory periods



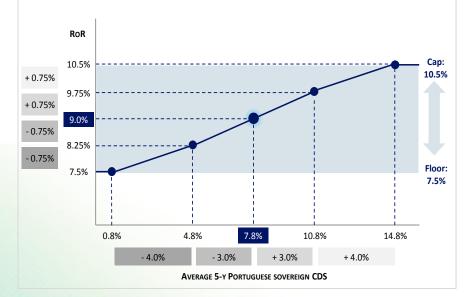
5

REN

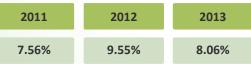
Rate of Return on RAB Indexation Mechanisms

Electricity Base RoR

- The Base RoR is indexed to the average Portuguese sovereign 5y
- A base rate of 9% was defined, which may be adjusted annually based on the difference between the annual average Portuguese sovereign 5y CDS (Oct_{N-1} Sep_N) ⁽¹⁾ and a base CDS average of 7.8%. The mechanism assures a floor RoR of 7.5% and a cap of 10.5%

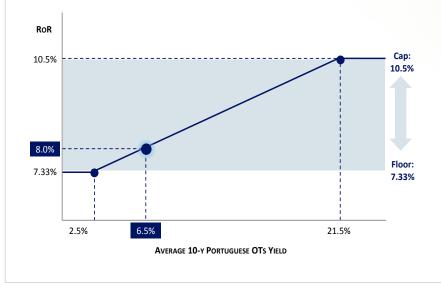






Gas Base RoR

- The Base RoR is indexed to the average Portuguese sovereign 10y OTs through a linear function
- A base rate of 8% was defined for the regulatory period, which every year may be adjusted based on the difference between the annual average Portuguese 10y OTs yield (Apr_{N-1} Mar_N) and a base 10y OTs average of 6.5%. The mechanism assures a floor RoR of 7.33% and a cap of 10.5%



Last Regulatory Periods' Base RoR 2010/11 2011/12 2012/13 8.00%

7.98% ⁽²⁾

2013

Source: REN, ERSE.

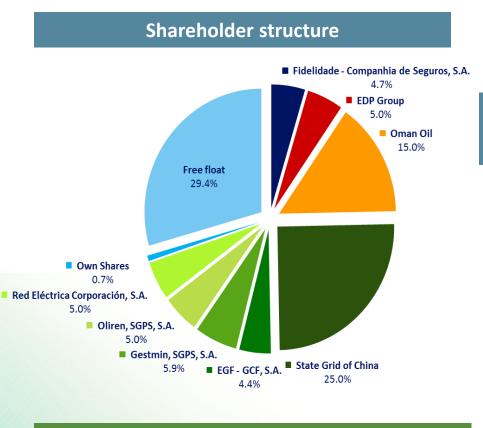
Notes: All rates of return are pre-tax; CDS = Credit Default Swap.



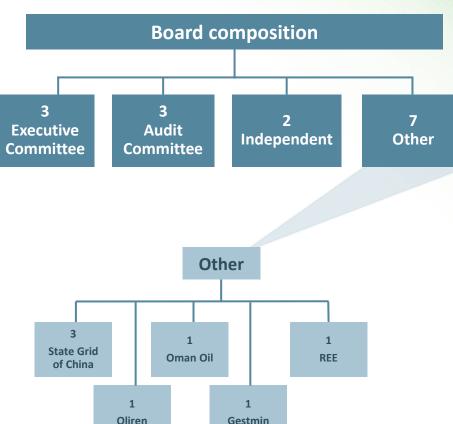
⁽¹⁾ The average shall be filtered by the 1/12 highest and lowest quotations.

⁽²⁾ Average rate of return on RAB in 2013.

The Shareholder Structure and the Board changed with the reprivatization in 2012 (40%) and 2014 (11%)











Clear business strategy leveraging on the core domestic market to explore new international opportunities

Strategic Priorities

Guidelines

Stable and Resilient Business Model

Focus on core regulated activities in Portugal ensuring strong cash flow generation

Ensure profitable growth

- Leverage technical skills and broad energy industry experience
- Maintain cooperative working relationship with ERSE
- Promote a fair and incentive-based regulation for electricity and gas
- Adjusted capex plan for Portugal
- Further increase opex and capex efficiency

Profitability

Ensure an adequate return on capital

Financial Strength

Continue to improve credit ratios, optimize cost of capital and extend average maturity

Preserve efficient capital structure

- Ensure funding access at a competitive cost from a diversified funding mix
- Maintain investment grade credit metrics

Diversification / Internationalization

Partner with strategic investors to source attractive capital deployment opportunities abroad

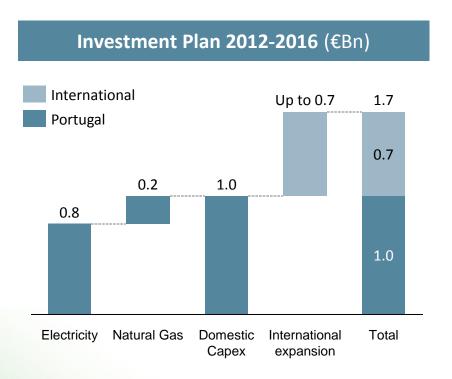
Diversify risk

- Diversify investments and revenue sources
- Invest selectively in new geographies and benefit from value accretive opportunities brought by the new strategic partners

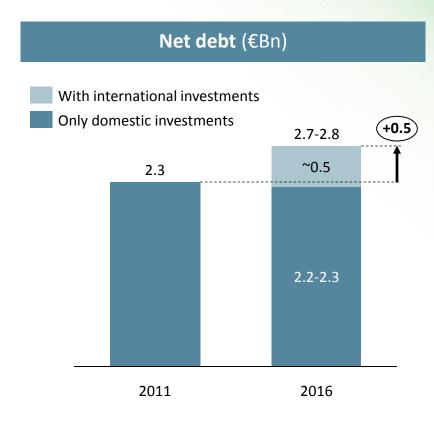


3

REN will invest up to 1.7bn in 2012-2016 a cautious approach to internationalization





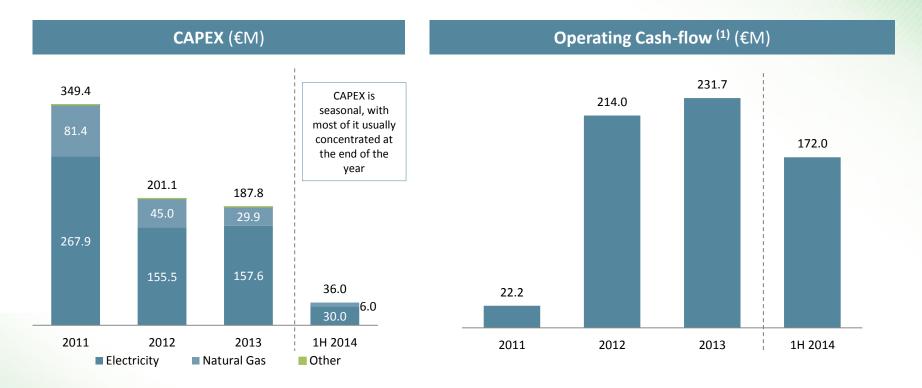


Considering only domestic investments, REN would be able to fully fund its Investment plan and still lower its net debt



3

Stable CAPEX levels have led to a strong cash-flow generation



- CAPEX figures have reduced during the last years due to the slowdown in the construction of new infrastructures as well as lower unit prices in the context of a depressed construction market
- The company foresees approximately €200M/year of CAPEX in Portugal over the next three years



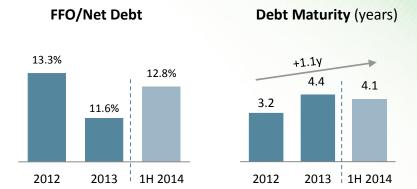
REN has been improving its credit profile

Strong liquidity position to fund future needs

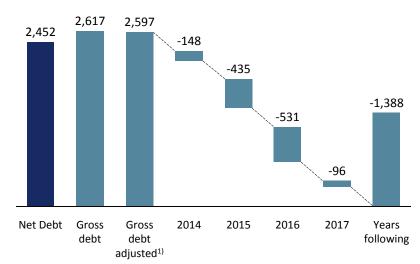
Sound Financial Position

Leverage position has reduced. FFO/Net Debt of 12.8% as of Jun 2014

Average debt maturity of4.1 years as of Jun 2014



Debt Maturity Schedule (1H 2014 €M)



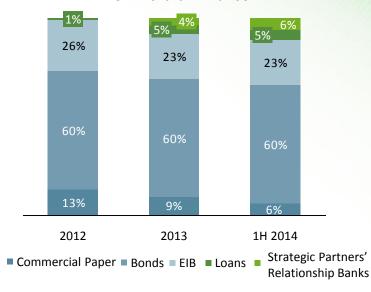


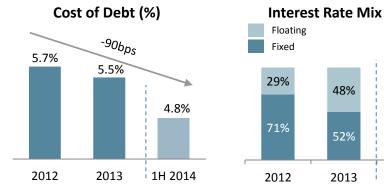
REN has been improving its credit profile

Funding Diversification and Cost **Efficiency**

- REN has diversified sources of funding (EMTN, EIB, financing through international banks including non-European, etc.) and has been achieving a decrease in cost of debt
- Average cost of debt of 5.5% at the end of 2013 and 4.8% at 1H 2014
- Adequate interest rate mix rebalanced to optimize cost of debt

Mix of Withdrawn Funds







48%

52%

2013

48%

52%

1H 2014

REN is the only investment grade company in Portugal

Debt Management and Financial Risk Strategy

- Growth and diversification of the base of funding sources and lender base
- Extension of the average debt maturity
- Smoothing of debt refinancing needs
- Increased flexibility of financial instruments

Available Liquidity H1 2014	(€M)
RCF	516.0
Loans + Strategic Partners Relationship Banks	990.0
EIB loan	75.0
Other ST bank lines	80.0
Cash (uncommitted bank deposits)	42.5
Total	1,703.5

In July 2014 REN recovered its investment grade rating from Moody's

	Rating	Outlook
Moody's	Baa3	Stable
STANDARD &POOR'S	BB+	Stable
Fitch Ratings	ВВВ	Stable



REN Highlights

REN's business and financial profile continues to be very stable and conservative:

- stable and transparent regulation
- strong shareholder structure
- conservative business plan
- solid and strengthened financial profile





APPENDIX

1H14 Highlights

- EBITDA amounted to €252.2M, 3.0% below 1H13 (-€7.8M). This was mainly due to: (1) the reversal of an one-off impairment of receivable debts in 2013 (-€5.3M); (2) the decrease of €3.9M in hydro land remuneration; (3) the expansion of the RAB and its respective remuneration (+€1.5M); (4) the reduction achieved in operational costs;
- Provided the Recurrent net income increased by 16.8% (+€10.4M), mainly due to the improvement in net financial results which stood at -€51.7M, €14.0M better than 1H13, on account of the decline in both net debt (decreased by €46.9M to €2,452.5M) and average cost of debt (to 4.75% from 5.65%);
- Net income stood at €58.3M (-€5.8M, -9.0%), penalized by the accrual of the energy sector extraordinary levy established in 2014's State budget law;
- Total CAPEX stood at €36.0M, a YoY decrease of €22.9M (-38.8%), mainly due to normal seasonality and the late start of some new electricity investments in the first quarter of 2014;
- In June, REN's privatization process was successfully concluded. The placement of the State's remaining 11% stake, improved the free float of the stock (30.0% vs 19.6%) together with it's liquidity;
- In July Moody's upgraded REN to a Baa3 investment grade rating with a stable outlook. REN remains the Top Rated Company in Portugal, and this comes on the back of a successful refinancing process.

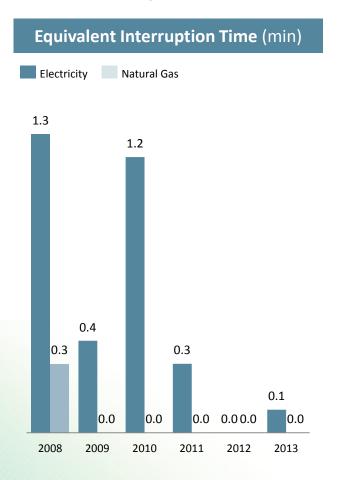
Main financial indicators

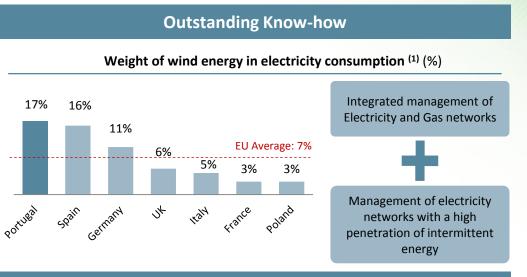
€M	1H14 1	1H13	QoQ variation		2013	2012	YoY variation	
		ППІЗ	Δ%	Δ Abs.	2013	2012	Δ%	Δ Abs.
EBITDA	252.2	259.9	-3.0%	-7.8	521.5	511.6	1.9%	9.9
Net Financial Income	-51.7 ⁽¹⁾	-65.7	21.3%	14.0	-142.2	-136.0	-4.6%	-6.2
Recurrent Net Income	72.3	61.9	16.8%	10.4	120.7	120.2	0.4%	0.5
Net Income	58.3	64.1	-9.0%	-5.8	121.3	123.6	-1.8%	-2.3
Average RAB	3,480.6	3,418.1	1.8%	62.5	3,490.8	3,380.7	3.3%	110.1
CAPEX	36.0	58.9	-38.8%	-22.9	187.8	201.1	-6.6%	-13.2
Net Debt	2,452.5	2,499.4	-1.9%	-46.9	2,402.3	2,512.4	-4.4%	-110.1

Electricity base RoR	7.8%	8.0%	-0.2p.p.	8.1%	9.6%	-1.5p.p.
Gas RoR	7.6%	8.0%	-0.4p.p.	8.0%	8.0%	0.0p.p.



Core Business Supported by Technical Excellence and Outstanding Know-how





Leading Operational Efficiency (2)



Company expects to maintain focus on core business in Portugal by taking advantage of strong technical expertise and experience



Disclaimer

This presentation was prepared by the management of REN – Redes Energéticas Nacionais, SGPS, S.A. ("REN") merely for informative purposes and is not and should not be construed as an offer to sell or buy, a solicitation, a recommendation or an invitation to purchase or subscribe any securities. This document does not intend to be totally or partially the basis of any investment decisions or to provide all comprehensive information to be reviewed by any prospective investor and its addressees must conduct their own investigations as deemed necessary should they decide whether to trade or not in any securities.

All the information contained in this presentation is based on public information disclosed by REN and on information from other credible sources which were not subject to independent review by REN.

This presentation contains forward-looking information and statements, namely in respect to REN's investment highlights, strategy and Strategic Plan. Statements that are preceded by, followed by or include words such as "anticipates", "believes", "estimates", "expects", "forecasts", "intends", "is confident", "plans", "predicts", "may", "might", "could", "would", "will" and the negatives of such terms or similar expressions are intended to identify these forward-looking statements and information.

These statements are not, and shall not be understood as, statements of historical facts. They are otherwise based on the current beliefs and on several assumptions of our management and on information available to management only as of the date such statements were made and are subject to significant known and unknown risks, uncertainties, contingencies, and other important factors difficult or impossible to predict and beyond its control.

Thus, these statements are not guarantees of future performance and are subject to factors, risks and uncertainties that could cause the assumptions and beliefs upon which the forwarding looking statements were based to substantially differ from the expectation predicted herein.

Forward-looking statements speak only as of the date they are made, and although the information provided herein may be amended, in whole or in part, at our sole discretion, we do not undertake any obligation to update it in light of new information or future developments or to provide reasons why actual results may differ.

No representation, warranty or undertaking, express or implied, is made hereto and you are cautioned not to place undue reliance on any forward-looking statements provided.



