











Business Performance



Closing Remarks





Key messages - Financial





- EBITDA grew 9.6% YoY, standing at €395.5M, driven by:
- (1) domestic business performance (+€27.7M), as a result of the increase in assets and opex remuneration (+€21.4M), other revenues (+€2.9M) and lower core OPEX (-€3.4M) due to lower electricity prices;
- (2) increase in contribution of international business, of which €5.3M in Transemel and €1.5M in Electrogas.



- Net Profit achieved €96.2M, an increase of €14.8M (+18.2% vs 9M22), supported by higher EBIT (+€32.4M). This was partially offset by lower financial results (-€9.7M), higher taxes (+€7.7M) and higher levy (+€0.1M).
- Net Debt increased to €2,464.0M (+€522.5M YoY) mainly due to tariff deviations outflows. If we exclude this impact, Net Debt decreased 9.9% (-€252.7M) to €2,290.4M, since the end of 2022.



- Capex increased by €51.1M to €177.1M, compared to the same period of last year, and Transfers to RAB decreased by €34.1M to €49.1M.
- Average RAB stood at €3,510.9M, -2.6% YoY, driven by higher amortizations, mainly in electricity (-€54.0M) and gas transportation (-€45.2M).



Key messages - Operational





- In 9M23, Renewable energy sources (RES) contributed 55.2% to the overall energy supply, up from 44.2% in 9M22. Over the same period, photovoltaic energy production grew by 43%, with REN playing an important role in this transition to renewable energy sources.
- Electricity consumption remained almost flat YoY (37.5TWh), while natural gas consumption fell by 19.7% (to 38.0TWh).
- There was a high level of quality service provided: in electricity, the average interruption time was 0.31 minutes (+0.2 minutes YoY), while in gas transportation, the combined availability rate remained at 100%.



REN submitted the Green H2 Corridor H2MED projects to the Project of Common Interest (PCI) of the EU. Currently, REN is waiting for its technical analysis and recognition in the final PCI list of funding applications.



• The natural gas tariffs and prices approved by ERSE last June for the 2023-2024 gas year became effective on October 1, 2023, through September 30, 2024. The final price on the regulated market has increased by an average of 0.6%.



Business highlights

RENEWABLE ENERGY ACCOUNTED FOR 55.2% OF ELECTRICITY CONSUMPTION







37.5TWh

0.2TWh (0.5%)

9M22: 37.7TWh

Renewables in consumption supply

55.2%

11.0 pp



9M22: 44.2%



2.1%



9M22: 1.8%

Average interruption time

0.31min

9M22: 0.07min

0.2min

0.4 pp



Line length

9,425km

21km (0.2%)



9M22: 9,404km



98.5%

0.3 pp



9M22: 98.8%



Consumption

38.0TWh

9M22: 47.3TWh

9.3TWh (19.7%)

Combined availability rate

Emergency situations with

100.0%

9M22: 100.0%

0.0 pp

Line length

1,375km

9M22: 1,375km

0km (0.0%)



Gas distributed

0.3TWh (6.5%)



response time up to 60min

99.3%

9M22: 98.7%

0.6 pp



Line length

6,441km

178km (2.8%)



9M22: 6,263km



9M22: 4.6TWh

9M23 Results Presentation (trensition

NOTE: These figures are representative of the Portuguese activities alone

Financial highlights

POSITIVE NET PROFIT EVOLUTION DRIVEN BY ROBUST OPERATIONAL PERFORMANCE



EBITDA

€395.5

34.6 (9.6%)

9M22: **€360.9M**

Financial results

€-35.5M

9.7 (37.6%)

9M22: **€-25.8M**

Net Profit

€96.2M

9M22: **€81.4M**

CAPEX

€177.1M

51.1 (40.5%) **个**

9M22: **€126.0M**

Average RAB¹

€3,510.9M

9M22: **€3,603.3M**

Net Debt

€2,464.0M

522.5 (26.9%)

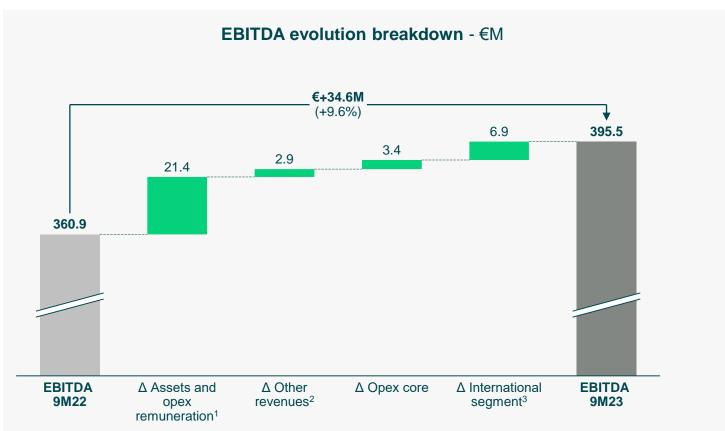
9M22: **€1,941.5M**

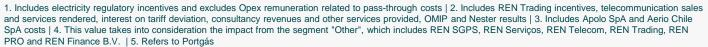


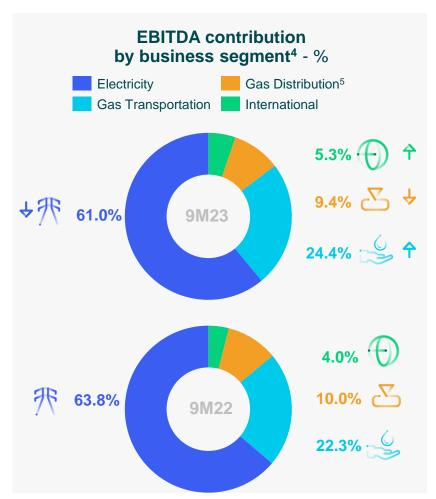
EBITDA



EBITDA INCREASED DRIVEN BY ASSETS AND OPEX REMUNERATION IN DOMESTIC BUSINESS AND BY STRONG INTERNATIONAL BUSINESS PERFORMANCE



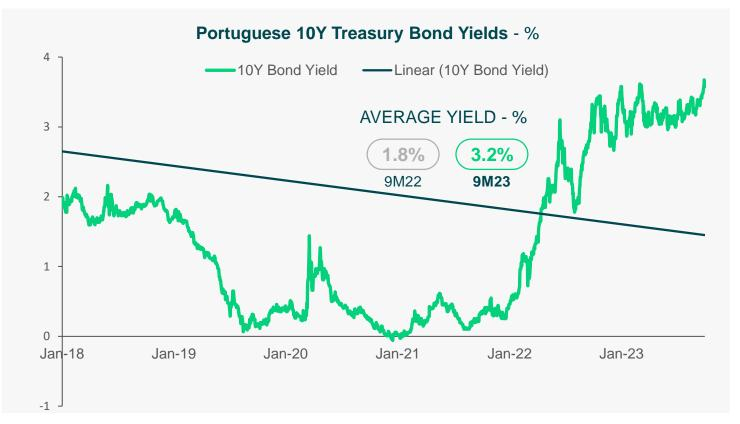


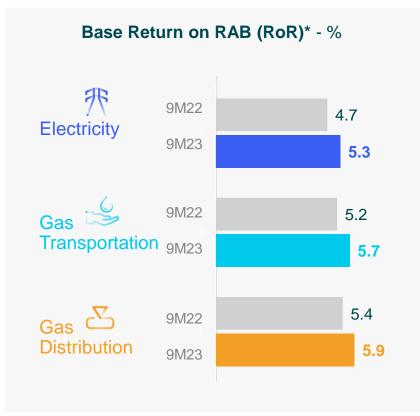


RoR Evolution

Domestic Business

BASE RETURN ON RAB HAS BEEN GROWING STEADILY, ON THE BACK OF RISING PORTUGUESE BOND YIELDS







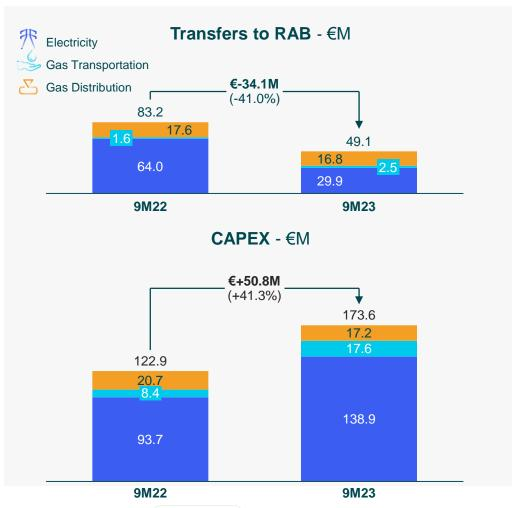
SOURCE: Bloomberg; REN

* Electricity data collected from Oct-22 to Sep-23; Gas data collected from Jan-23 to Dec-23

Investment

Domestic Business

CAPEX INCREASED IN 9M23, WHILE TRANSFERS TO RAB DECREASED



Key Highlights

Electricity

- Installation of a second Transformer 400/60 kV, 170 MVA, at the Alcochete Substation
- Installation of one 400 kV and two 150 kV line bays at the Sines Substation to provide electrical power supply to the client's facilities
- Installation of a 400 kV line bay at the Sines Substation, a 220 kV line bay at the Valdigem Substation, and a 60 kV line bay at the Pereiros Substation to connect photovoltaic solar power plants

Gas Distribution

- Asset Management ISO 55000 Certification achieved. Together with Quality, Environment, Security, Innovation and Business Continuity are the core for the 6G Program
- Investments for network expansion and densification mostly for B2C, incentivizing building decarbonization through future renewable gases
- Ongoing expansion to new industrial zones, with new prospects for B2B investments closely monitored to provide both natural gas price visibility and client comfort regarding network costs
- Decarbonizing and digitalization plan on the move with encouraging results on H2 infrastructure readiness (20% H2 in 4Q 2023 and 100% H2 for 2024)



RAB Evolution

Domestic Business

DECREASE IN AVERAGE RAB REFLECTING HIGHER AMORTIZATION, MOSTLY IN ELECTRICITY AND GAS TRANSPORTATION BUSINESS

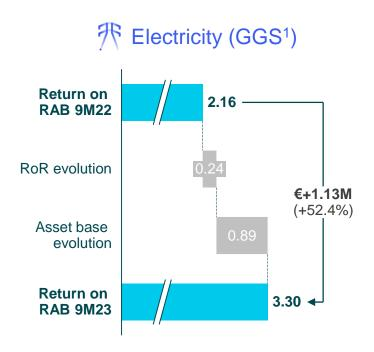


RAB Returns

Domestic Business

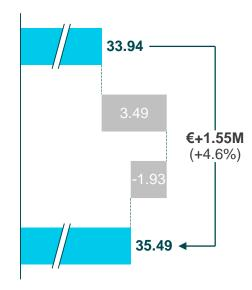
RAB REMUNERATION GROWTH ACROSS ALL BUSINESSES DRIVEN MOSTLY BY THE INCREASE IN THE RATE OF RETURN

Return on RAB evolution breakdown - €M

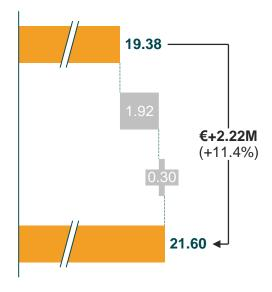


 Return on RAB increase driven by a higher asset base (by €22.6M² to €83.4M) and higher RoR of 5.27% (vs 4.75%)





 Increase in return on RAB justified by a higher RoR of 5.69% (vs 5.16%), despite the smaller asset base (decreased by €45.2M to a total of €831.7M)

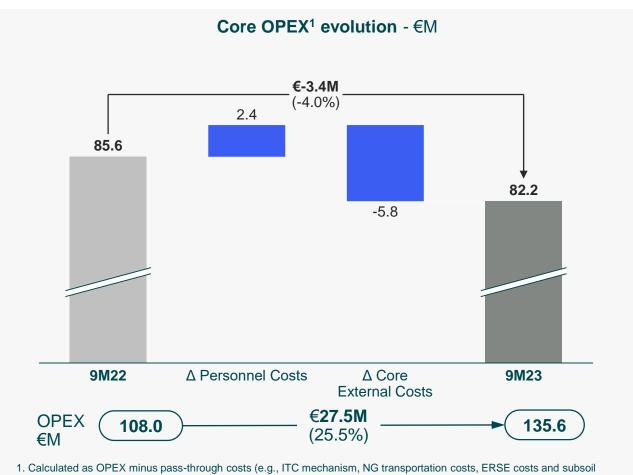


 Return on RAB increase attributed to a higher rate of return (from 5.36% to 5.89%) and higher asset base (+€6.8M to a total of €488.9M)

1 Only General System Management (GGS) activity, assets extra Totex model and Enondas | 2. Reflects power line Fernão Ferro – Trafaria 2 accepted by the regulator outside Totex (+€21.3M)

OPEX

OPEX INCREASED 25.5% YOY, WHILE CORE OPEX DROPPED 4.0%



occupation levies)

Key Highlights

CORE EXTERNAL COSTS

- LNG Terminal electricity costs decreased reflecting lower electricity prices (-€9.6M)
- The decrease is electricity costs was partially offset by increases in other cost, such as IT costs, legal costs and other services

PERSONNEL COSTS

• General increases and headcount increase (+4% growth YoY, achieving 729 people in September 2023), driven by growth across operational areas

NON-CORE COSTS

 Pass-through costs (costs accepted in the tariff) increased €30.9M of which +€25.1M in costs with cross-border



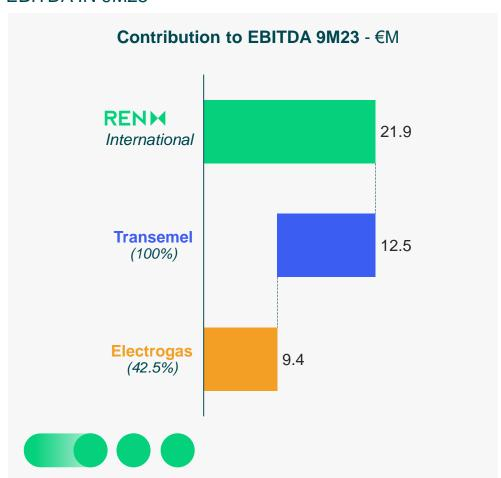
Domestic Business



Chile Highlights

International Business

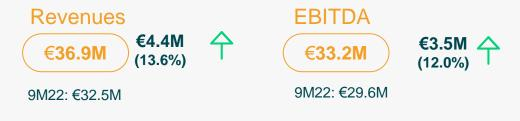
SOLID PERFORMANCE FROM THE CHILEAN BUSINESSES, CONTRIBUTING 5.3%¹ TO TOTAL EBITDA IN 9M23





ELECTROGAS (100%)

EBITDA increased YoY, driven by higher revenues (higher tariff, higher short-term contracts and higher transported volumes)



^{1.} This value takes into consideration the impact from the segment "Other", which includes REN SGPS, REN Serviços, REN Telecom, REN Trading, REN PRO and REN Finance B.V.

Below EBITDA

DECREASE IN FINANCIAL RESULTS, REFLECTING THE INCREASE IN THE AVERAGE COST OF DEBT

Depreciation & Amortization

€188.7

2.2 (1.2%)

9M22: **€186.5M**

Increase of €2.2M versus 9M22, along with an increase in gross assets.

Financial results

€-35.5M

9.7 (37.6%)

9M22: **€-25.8M**

- Decrease of Financial results (€9.7M) to -€35.5M, mostly due to the increase in the average cost of debt to 2.4% (from 1.7% in 9M22), partially offset by dividends from HCB (an increment of +€0.2M YoY).
- Increase in Net Debt by €522M to €2,464M.

Taxes

€75.0M



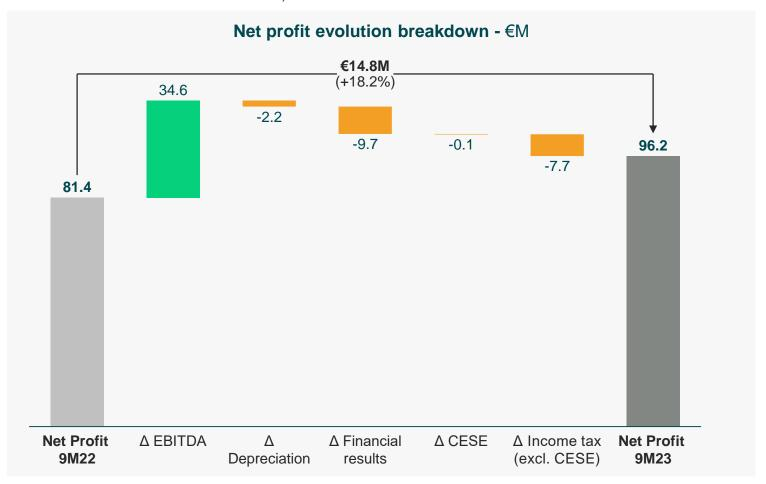
9M22: **€67.1M**

- Increase in Income tax (+€7.7M to €46.8M) due to higher EBT (+€22.7M to €171.2M) and higher extraordinary levy (+€0.1M to €28.1M), reflecting a higher regulated asset base.
- The Effective tax rate (including the levy) stood at 39.7%, 0.8 pp below last year.
- Taxes in 9M23 benefited from tax recovery (+€1.8M) of previous years (€2.5M in 9M22).



Net Profit

NET PROFIT INCREASED AS A RESULT OF HIGHER EBITDA, PARTIALLY OFFSET BY LOWER FINANCIAL RESULTS AND HIGHER TAXES, DEPRECIATIONS AND CESE



Key Highlights

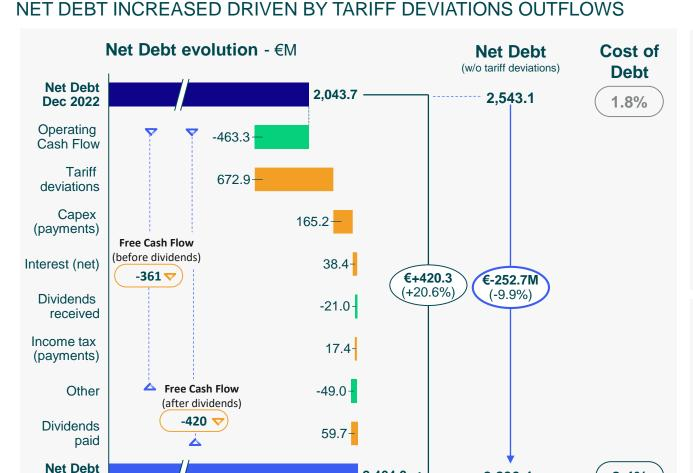
- Increase in EBITDA reflecting the positive contribution of both domestic (+€27.7M) and international businesses (+€6.9M).
- Negative effect of €9.7M from Financial Results as a consequence of higher cost of debt, and higher net debt.



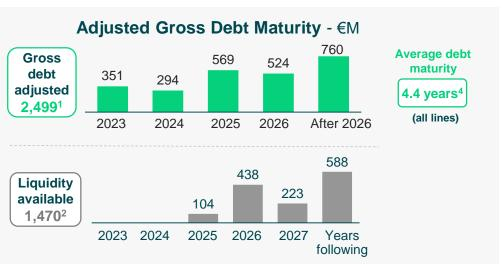
Debt

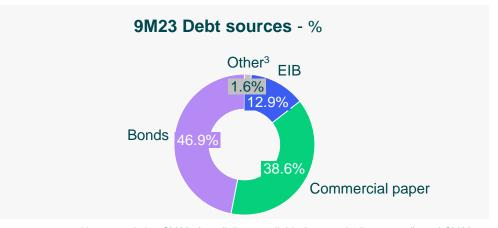
9M23

CDI



2.464.0





^{1.} Excludes effects of hedging on yen denominated debt, accrued interest and bank overdrafts | 2. Includes €1.351M of available commercial paper programs and loans, and also €80M of credit lines available (automatically renewed), and €39M of cash and cash equivalents | 3. Includes loans (1.4%) and leasing (0.2%) | 4. The theoretical debt maturity was obtained in an exercise where all of REN's financial instruments, either currently issued or available to issue, are used, from the longer to the shorter maturity, up to the total amount of REN's outstanding debt

2.4%

2,290.4

ESG highlights

REN IS STRONGLY COMMITTED WITH SUSTAINABILITY







-50% CO₂ emissions by 2030 vs. 2019 Carbon neutral by 2040













>1/3 of women in 1st line management positions by 2030



Mobility | Achievement of 42% of electrified fleet

Energy | Installation of the first solar photovoltaic self-consumption unit (250 kW at the Sines LNG Terminal) and start of installation of two other units (1 MW at the Ermesinde substation, concluding in november 2023; and 2 MW at the Riba d'Ave substation, concluding in the first quarter of 2024)

People | Organizational climate survey with around 90% of employee participation

Gender equality | Publication of the 2024 gender equality plan

Corporate social responsibility | Donation of seven vehicles for the defense of the forest against fires and 94 since 2009







Increasing ESG weight in managers' performance metrics already by 2022

100% of new bond emissions to be green

Stakeholders | Organization of three ESG and sustainability talks "Encontros com o Futuro", in Lisbon and Porto, in partnership with Jornal Público

Asset management | Certification of the asset management system according to ISO 55001 (REN Portgás)

Grid | Launch of the offshore coalition for energy and nature – Mediterranean Sea (Med OCEaN)

ACHIEVEMENTS

TARGETS



Highest ESG Standards



IMPROVING OUR PERFORMANCE IN INTERNATIONAL ESG SCORES

	SCALE	SCORE	YoY	STRENGTHS	LATEST ASSESSMENT
S&P Global	0-100	62		Innovation, environmental reporting, and social reporting	December 2022
CDP	D-A	В	A	Governance, business strategy, financial planning, scenario analysis, and scope 1 and 2 emissions	S December 2022
SUSTAINALYTICS	100-0	18.3		Emissions, occupational health and safety, land use and biodiversity, human capital, and carbon	February 2023
MSCI ⊕	CCC-AAA	AAA	A	Biodiversity and land use, carbon emissions, and governance	March 2023
ISS ESG ⊳	D-A	В	=	Community outreach, occupational health and safety	September 2023



Closing Remarks

REN CONTINUES TO DELIVER SOLID RESULTS AND RETURNS, THROUGH AN ONGOING COMMITMENT TO EXCELLENCE IN QUALITY SERVICE AND EXECUTION



· Both domestic and international businesses improved their performance, supporting the increase in EBITDA of 9.6% YoY, to €395.5M.



· With a higher EBIT, Net Profit increased to €96.2M (+18.2% YoY). This was partially offset by lower financial results, higher taxes, and a higher CESE.





• Net Debt dropped to €2,290.4M (-€160.3M YoY), excluding tariff deviations.



 As part of the energy transition, CAPEX remained high at €177.1M, up 40.5% from 9M22, and transfers to RAB were €49.1M (-41.0%).



 In October, REN formalized a MoU to develop H2MED project with Enagás, GRTgaz, Teréga and also OGE has committed to support this first hydrogen corridor in Europe, which will remain the focus of this European energy cooperation efforts.



 According to its strategic plan, REN will pay an interim dividend for the financial year 2023, until the end of the year.



Disclaimer

This document has been prepared by REN – Redes Energéticas Nacionais, SGPS, S.A (the "Company") and its purpose is merely informative. As such, this document may be amended and supplemented at the discretion of REN and it should be read as a overview of the matters addressed or contained herein.

By attending the meeting where this presentation takes place, or by reading the presentation slides, you acknowledge and agree to be bound by the following conditions and restrictions:

- 1. This presentation and all materials, documents and information used therein or distributed to investors in the context of this presentation do not constitute, or form part of a public offer, private placement or solicitation of any kind by REN, or by any of REN's shareholders, to sell or purchase any securities issued by REN.
- 2. The purpose of this document is merely of informative nature and this presentation and all materials, documents and information used herein or distributed to investors in the context of this presentation may not be used in the future in connection with any offer in relation to securities issued by REN without REN's prior consent.
- 3. Any decision to invest in any securities of the Company or any of its affiliates or subsidiaries in any offering (public or private) should be made solely on the basis of the information to be contained in the relevant prospectus, key investor information or final offering memorandum provided to the investors and to be published in due course in relation to any such offering and/or public information on the Company or any of its affiliates or subsidiaries available in the market.
- 4. This document may also contain statements regarding the perspectives, objectives, and goals of REN, namely concerning ESG (Environmental, Social & Governance) objectives, including with respect to energy transition, carbon intensity reduction or carbon neutrality. An ambition expresses an outcome desired or intended by REN, it being specified that the means to be deployed may not depend solely on REN and shall be considered as non-binding and for information purposes only.
- 5. This presentation contains forward-looking statements regarding future events and the future results of REN. Accordingly, neither REN nor any other person can assure that its future results, performance or events will meet those expectations, nor assume any responsibility for the accuracy and completeness of the forward-looking statements.
- 6. Forward-looking statements include, among other things, statements concerning the potential exposure of REN to market risks and statements expressing management's expectations, beliefs, estimates, forecasts, projections, and assumptions. All statements other than historical facts may be deemed to be, forward-looking statements. Words such as 'expects', 'anticipates', 'goals', 'projects', 'intends', 'plans', 'believes', 'seeks', 'estimates', variations of such words, and similar expressions are intended to identify such forward-looking statements.
- 7. Any information and forward-looking statements contained in this document made by or on behalf of REN speak only with regard to the date they are made or presented.
- 8. REN does not undertake to update the information and the forward-looking statements, particularly, to reflect any changes in REN's expectations with regard thereto or any changes in events, conditions or circumstances on which any such statement is based.



Contacts

VISIT OUR WEB SITE AT WWW.REN.PT

OR CONTACT US: Madalena Garrido - Head of IR **Alexandra Martins** Mariana Asseiceiro **Telma Mendes**

Av. EUA, 55 1749-061 Lisboa

Telephone: +351 210 013 546

ir@ren.pt





















